

22-23 Climate Survey for Parents/Guardians

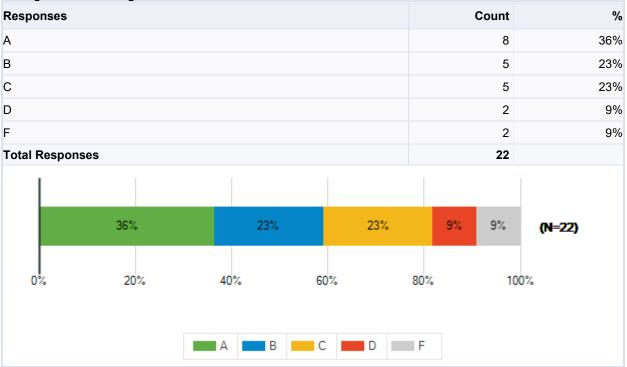
Survey Results

Wessendorff Middle School

Lamar Consolidated ISD February 1 - 22, 2023



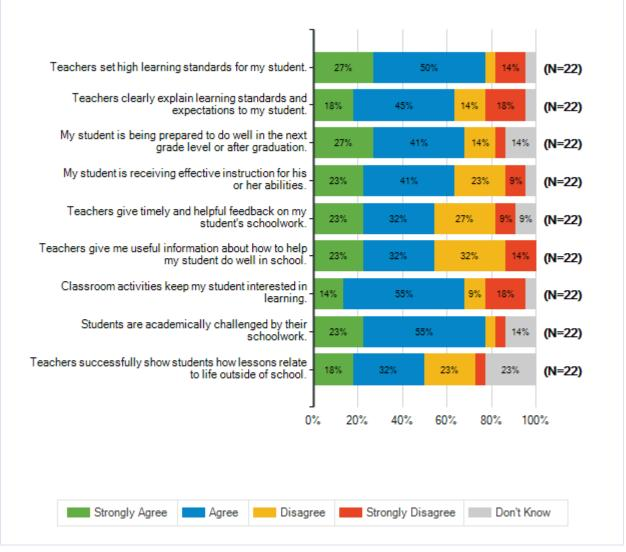
Students receive grades of A, B, C, D or F to report the quality of their work. What grade would you give the overall quality of the education at your student's school? On this scale, A represents outstanding, C is average and F is failing.



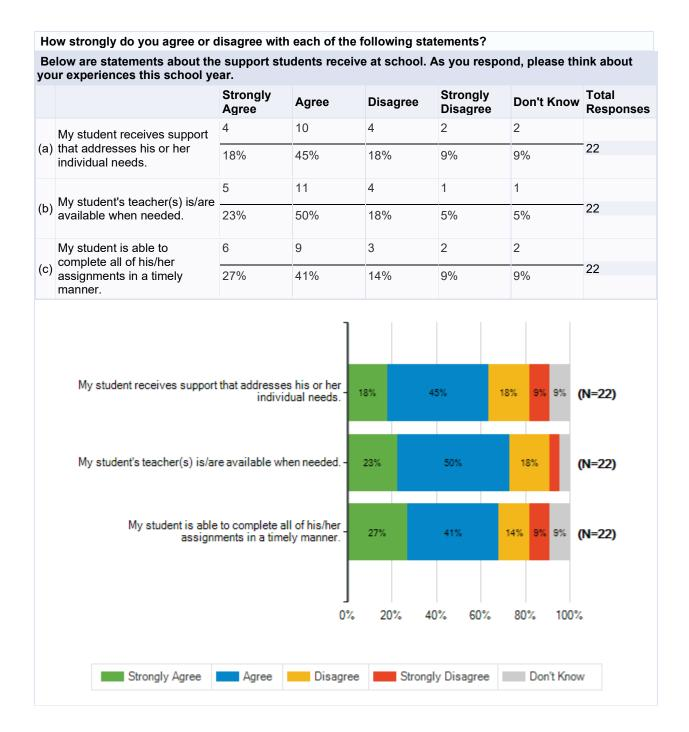
How strongly do you agree or disagree with each of the following statements?

Below are statements about the quality of education your student receives at this school. As you respond, please think about your experiences this school year.

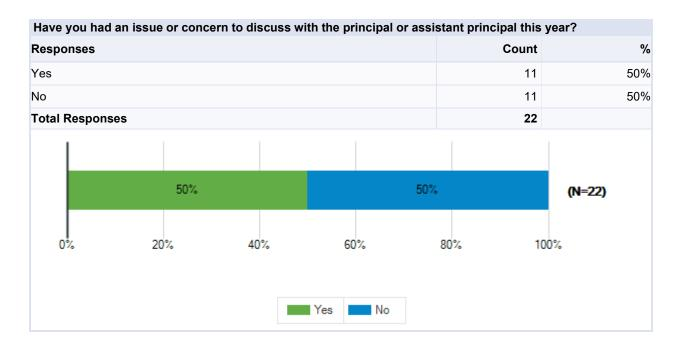
		Strongly Agree	Agree	Disagree	Strongly Disagree	Don't Know	Total Responses
	Teachers set high learning	6	11	1	3	1	
(a)	standards for my student.	27%	50%	5%	14%	5%	22
	Teachers clearly explain	4	10	3	4	1	
(b)	learning standards and expectations to my student.	18%	45%	14%	18%	5%	22
	My student is being prepared	6	9	3	1	3	
(c)	to do well in the next grade level or after graduation.	27%	41%	14%	5%	14%	22
	My student is receiving	5	9	5	2	1	
(d)	effective instruction for his or her abilities.	23%	41%	23%	9%	5%	22
	Teachers give timely and	5	7	6	2	2	
(e)	helpful feedback on my student's schoolwork.	23%	32%	27%	9%	9%	22
	Teachers give me useful	5	7	7	3	0	
(f)	information about how to help my student do well in school.	23%	32%	32%	14%	0%	22
	Classroom activities keep my	3	12	2	4	1	
(g)	student interested in learning.	14%	55%	9%	18%	5%	22
	Students are academically	5	12	1	1	3	
(h)	challenged by their schoolwork.	by their 23% 55% 5% 5% 14%	14%	22			
	Teachers successfully show	4	7	5	1	5	
(i)	students how lessons relate to life outside of school.	18%	32%	23%	5%	23%	22



		Strongly Agree	Agree	Disagree	Strongly Disagree	Don't Know	Total Response
	There is a teacher, counselor, or other staff member to	6	11	2	2	1	
(a)	whom my student can go to for help with a school problem.	27%	50%	9%	9%	5%	22
	There is a teacher, counselor, or other staff member to	5	8	3	3	3	
(b)) whom my student can go to for help with a personal problem.	23%	36%	14%	14%	14%	22
	Students receive the support they need to prepare for the	3	10	4	2	3	
(c)	next grade level/life after high school.	14%	45%	18%	9%	14%	22
	This school offers students a	4	10	4	2	2	
(d)	variety of extracurricular activities.	18%	45%	18%	9%	9%	22
	There is a teacher, counsel to whom my student can go There is a teacher, counsel	o to for help wi	ith a school - problem. aff member	27%	50%		N=22)
	to whom my student can go to	o for help with	a personal - problem.	23% :	36% 14%	14% 14% (N=22)
	Students receive the suppor the next grade le	t they need to evel/life after h	prepare for high school.	14% 45%	6 18%	9% 14% (N=22)
	This school o	ffers students extracurricul		18%	15% 11	8% <mark>9%</mark> 9% (N=22)
] 0%	s 20% 4	0% 60%	80% 100%	



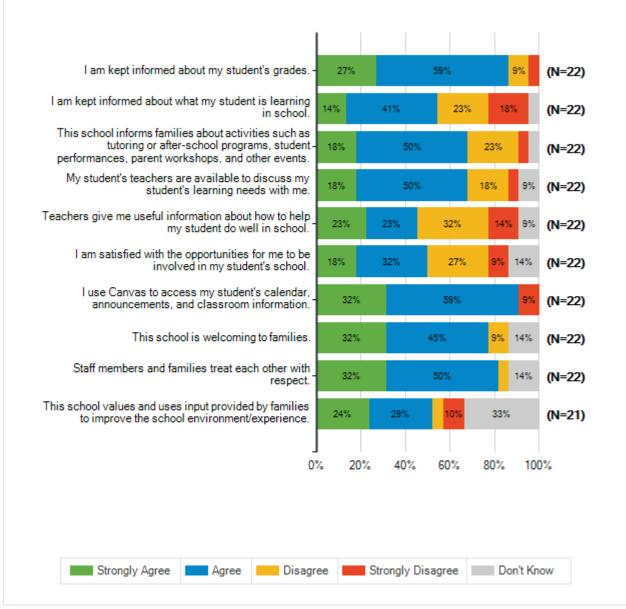
		Strongly Agree	Agree	Disagree	Strongly Disagree	Don't Know	Total Responses
	The principal and assistant	4	10	3	0	4	
(a)	principal(s) make decisions that are in the best interests of all students.	19%	48%	14%	0%	19%	21
	The principal and assistant principal(s) clearly	4	8	2	2	6	
(b)	 communicate the school's goals for the upcoming school year. 	18%	36%	9%	9%	27%	22
	The principal and assistant principal(s) are visible on	4	8	1	0	8	
(c)	campus throughout the school day.	19%	38%	5%	0%	38%	21
	ne principal and assistant	4	10	1	0	7	
(d)	principal(s) are visible at school events.	18%	45%	5%	0%	32%	22
	The principal and as decisions that are	in the best in	terests of all - students.	19%	48%	14% 19% (N=21)
	The principal and ass communicate the school	istant princip 's goals for th	oal(s) clearly	18% 36	% 9% 9 %	27%	N=22)
		:	school year.				
	The principal and assista on campus th	ant principal (s proughout the	s) are visible school day.	19% 38	3%	38% (N=21)
	The principal and assista	antprincipal(s atsc	s) are visible hool events.	18%	45%	32% (N=22)
			0%	6 20% 4	10% 60%	80% 100%	



	bsp nen you have had an issue o	r concern to	o discuss wit	h a school ad	ministrator		
		Strongly Agree	Agree	Disagree	Strongly Disagree	Don't Know	, Total Responses
		0	9	1	1	0	
(a)	he or she was available to talk to you.	0%	82%	9%	9%	0%	11
	he or she was courteous	1	8	1	0	1	
b)	and listened to your concerns.	9%	73%	9%	0%	9%	11
	he or she responded to	1	9	0	1	0	
c)	your concerns in a professional manner.	9%	82%	0%	9%	0%	11
	d) he or she resolved your concerns.	0	7	1	2	1	
d)		0%	64%	9%	18%	9%	11
							((-11)
	he or she wa	as available to	o talk to you		82%	9% 9%	(N=11)
	he or she was court	teous and liste	ened to your concerns 9	%	73%	<mark>9%</mark> 9%	(N=11)
	he or she respon	ded to your co professio	oncerns in a onal manner 9	%	82%	9%	(N=11)
	he or sh	e resolved yo	ur concerns	64%	95	× 18% 9%	(N=11)
						_	
] 0%	20% 4	40% 60%	80% 100	%

How strongly do you agree or o	How strongly do you agree or disagree with each of the following statements?										
Below are statements about the relationship between you and your student's school. As you respond, please think about your experiences this school year.											
	Strongly Agree	Agree	Disagree	Strongly Disagree	Don't Know	Total Responses					
(a) I am kept informed about my	6	13	2	1	0						

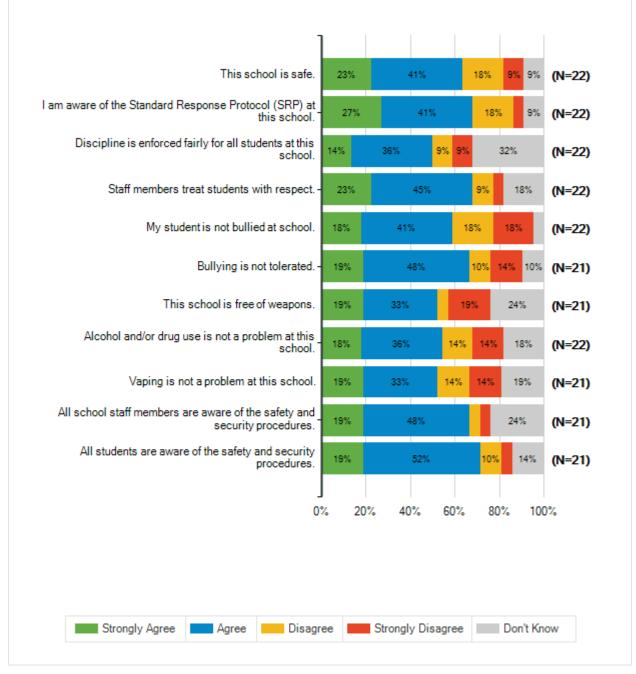
	I am location frame all also at more	0	10	2	I	0	
(a)	I am kept informed about my student's grades.	27%	59%	9%	5%	0%	22
	I am kept informed about	3	9	5	4	1	
(b)	what my student is learning in school.	14%	41%	23%	18%	5%	22
	This school informs families about activities such as tutoring or after-school	4	11	5	1	1	
(c)	brograms, student performances, parent workshops, and other events.	18%	50%	23%	5%	5%	22
	My student's teachers are	4	11	4	1	2	
(d)	available to discuss my student's learning needs with me.	18%	50%	18%	5%	9%	22
	Teachers give me useful	5	5	7	3	2	
(e)	e) information about how to help my student do well in school.	23%	23%	32%	14%	9%	22
	I am satisfied with the opportunities for me to be	4	7	6	2	3	
(f)	involved in my student's school.	18%	32%	27%	9%	14%	22
	I use Canvas to access my	7	13	0	2	0	
(g)	student's calendar, announcements, and classroom information.	32%	59%	0%	9%	0%	22
	This askes lis walsoming to	7	10	2	0	3	
(h)	This school is welcoming to families.	32%	45%	9%	0%	14%	22
	Staff members and families	7	11	1	0	3	
(i)	treat each other with respect.	32%	50%	5%	0%	14%	22
	This school values and uses input provided by families to	5	6	1	2	7	
(j)	improve the school environment/experience.	24%	29%	5%	10%	33%	21



How strongly do you agree or disagree with each of the following statements?

Below are statements related to safety and behavior. As you respond, please think about your experiences this school year.

		Strongly Agree	Agree	Disagree	Strongly Disagree	Don't Know	Total Responses
		5	9	4	2	2	
(a)	This school is safe.	23%	41%	18%	9%	9%	22
	I am aware of the Standard	6	9	4	1	2	
(b)	Response Protocol (SRP) at this school.	27%	41%	18%	5%	9%	22
	D	3	8	2	2	7	
(c)	Discipline is enforced fairly for all students at this school.	14%	36%	9%	9%	32%	22
	Staff members treat students	5	10	2	1	4	
(d)	Staff members treat students with respect.	23%	45%	9%	5%	18%	22
	My student is not bullied at	4	9	4	4	1	
(e)	My student is not bullied at school.	18%	41%	18%	18%	5%	22
		4	10	2	3	2	
(f)	Bullying is not tolerated.	19%	48%	10%	14%	10%	21
	This school is free of	4	7	1	4	5	
(g)	weapons.	19%	33%	5%	19%	24%	21
	Alcohol and/or drug use is not	4	8	3	3	4	
(h)	a problem at this school.	18%	36%	14%	14%	18%	22
	Vaping is not a problem at	4	7	3	3	4	
(i)	this school.	19%	33%	14%	14%	19%	21
	All school staff members are	4	10	1	1	5	
(j)	aware of the safety and security procedures.	19%	48%	5%	5%	24%	21
	All students are aware of the	4	11	2	1	3	
(k)	safety and security procedures.	19%	52%	10%	5%	14%	21



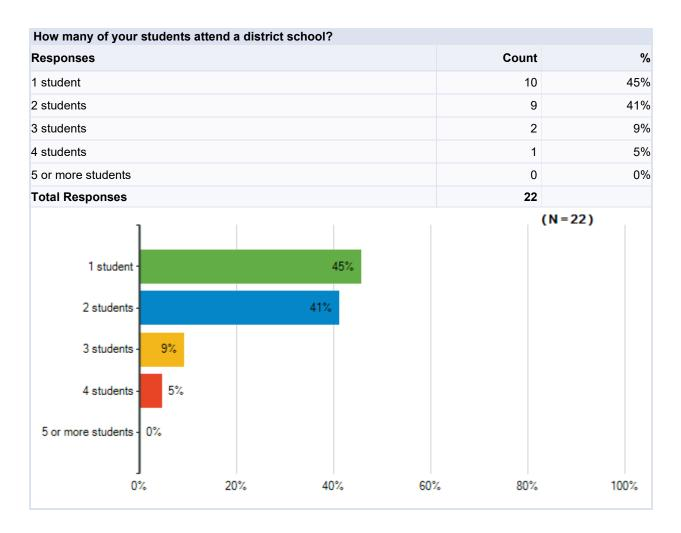
		Strongly Agree	Agree	Disagree	Strongly Disagree	Don't Know	Total Responses
		9	10	1	1	1	
a)	My student's school is clean.	41%	45%	5%	5%	5%	22
	NA	6	11	0	2	3	
b)	My student has the resources needed for classes.	27%	50%	0%	9%	14%	22
	My student's school is well- maintained, with working air	8	13	1	0	0	
(c)	conditioning and heat, adequate lighting, and well- kept grounds.	36%	59%	5%	0%	0%	22
	My	student's sch	ool is clean	41%	45%	(N=22)
	My student has the resou	irces needed	for classes	27%	50%	<mark>9%</mark> 14% (N=22)
	My student's school is well- air conditioning and he	at, adequate		36%	59%	(N=22)
			- 1				
			د %0	20% 4	40% 60%	80% 100%	

Culture and ClimateThinking about Wessendorff Middle School , how strongly do you agree or disagree with each of the following statements?

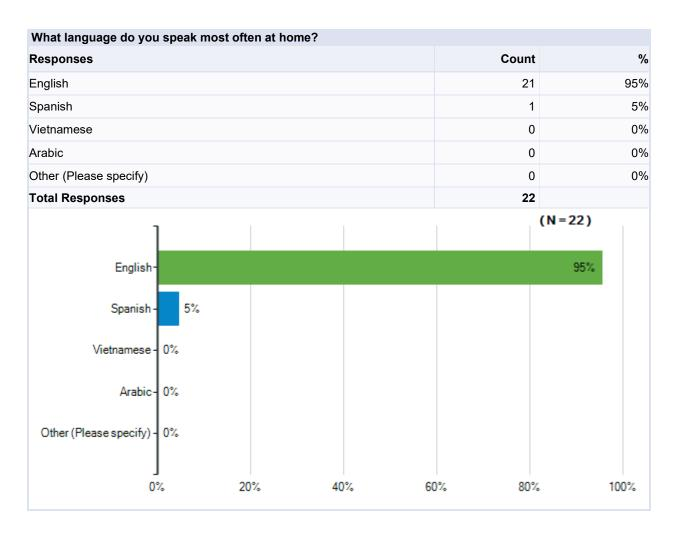
Culture and ClimateThinking about Wessendorff Middle School , how strongly do you agree or disagree with each of the following statements?

		Strongly Agree	Agree	Disagree	Strongly Disagree	Don't Know	Total Response
	School leaders and staff at my student's school are	7	11	0	1	3	
a)	welcoming to families of all cultures.	32%	50%	0%	5%	14%	22
	School leaders and staff at my student's school are	9	8	0	1	4	
b)	welcoming to families of all economic backgrounds.	41%	36%	0%	5%	18%	22
	School leaders and staff at my student's school are	9	9	0	1	3	
(c)	welcoming to families of all races/ethnicities.	41%	41%	0%	5%	14%	22
	School leaders and staff at my student's school are	7	8	0	0	6	
d)	welcoming to families of all religions.	33%	38%	0%	0%	29%	21
	School leaders and staff at my student's school are	7	9	0	0	6	
e)	welcoming to families who speak languages other than English.	32%	41%	0%	0%	27%	22
	School leaders and staff a welcoming	at my student's to families of a	school are _ Il cultures.	32%	50%	14%	(N=22)
	School leaders and staff a welcoming	at my student's to families of a	school are _ Il cultures.	32%	50%	14%	(N=22)
	School leaders and staff a welcoming to families of a	II economic bad	kgrounds. ⁻	41%	36%	18%	(N=22)
	School leaders and staff a welcoming to famili			41%	41%	14%	(N=22)
	School leaders and staff a welcoming	at my student's to families of al		33%	38%	29%	(N=21)
	School leaders and staff a welcoming to families who sp	at my student's beak languages	school are other than - English.	32%	41%	27%	(N=22)
] 0%	20% 4	40% 60%	80% 100%	
					gly Disagree		

Responses				Count	%
Pre-Kindergarten				0	0%
Kindergarten				0	0%
Grade 1				0	0%
Grade 2				0	0%
Grade 3				0	0%
Grade 4				0	0%
Grade 5				0	0%
Grade 6				22	100%
Grade 7			0	0%	
Grade 8			0	0%	
Grade 9		0	0%		
		0			
Grade 10			0%		
Grade 11				0	0%
Grade 12				0	0%
Total Responses				22	
Pre-Kindergarten - Kindergarten - Grade 1 - Grade 2 - Grade 3 - 0% Grade 3 - 0% Grade 4 - 0% Grade 5 - 0%				(N =	-
Grade 6 -					100%
Grade 7 - 0%					
Grade 8 - 0% Grade 9 - 0%					
Grade 10 - 0%					
Grade 11 - 0%					
Grade 12 - 0%					
L %0	1	1	1	1	



chool?		
Yes	No	Total Responses
4	17	
19%	81%	21
1	19	
5%	95%	20
5	15	
25%	75%	20
5	15	
25%	75%	20
81%		(N=21)
81%		(N=21)
95%		(N=20)
75%		(N=20)
75%		(N=20)
40% 00%	00% 1	00%
40% 00%	0U /o	UU /o
	19% 1 5% 5 25% 5 25% 81% 95% 75% 75%	19% 81% 1 19 5% 95% 5% 15 25% 75% 5 15 25% 75% 81% 81% 95% 95% 81% 95% 95% 95%



What are the best ways for the school to	o communica	te with you abo	ut your studen	t's education?	•
Responses				Count	%
Mail				5	23%
Email				21	95%
Telephone				19	86%
Website				4	18%
Notices brought home by student				9	41%
In-person meetings				10	45%
Other (Please specify)				0	0%
Total Unique Responses				22	
Total Responses				68	
Mail - Email -	23%				5%
Telephone -				86%	
Website -	18%				
Notices brought home by student-		41%			
In-person meetings -		45%			
Other (Please specify) - 0%					
0%	20%	40%	60%	80%	100%

Note: Multiple answers per participant possible. Percentages added may exceed 100 since a participant may select more than one answer for this question.

Responses			Count	t
Email			21	I 95
District All-Call system (Skylert)			C	0
District website			1	5
Facebook			C	0
Twitter			C	0
Notice brought home by student			C	0
From another parent			C	0
From a District employee			C	0
Local news media (TV, radio, newspaper, website))		C	0
Other (Please specify)			C	0 0
Total Responses			22	2
	1			(N=22)
Email				95%
District All-Call system (Skylert)	- 0%			
District website				
Facebook	- 0%			
Twitter	- 0%			
Notice brought home by student	- 0%			
From another parent	- 0%			
	- 0%			
From a District employee				
From a District employee Local news media (TV, radio, newspaper, website)	- 0%			
	1			